Make a Funnybones mask

Make your very own big skeleton mask and scare all of your friends! For this you will need scissors, a pencil and some string or elastic.



Ask an adult to help you cut along the dotted lines around the skeleton mask. Once you have done this, use a pencil to push through a little hole where the dotted circles are on either side of the skeleton's face.

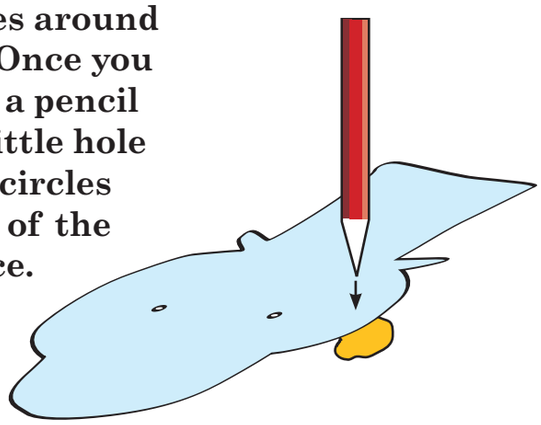

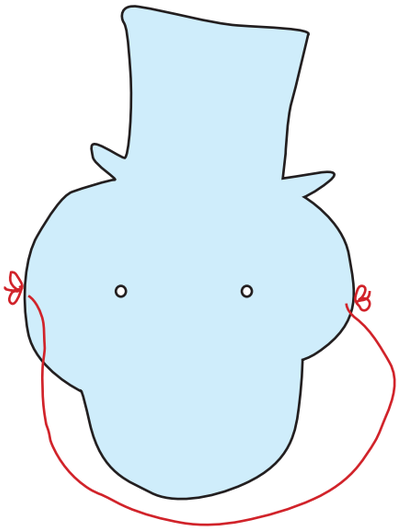

Next, tie your string or elastic through the holes, making sure that it stretches enough to go round your head. Don't forget to cut out little holes for your eyes, or you might bump into something!



Now your mask is finished, who are you going to scare first?

You may photocopy this sheet. Text and illustrations copyright © Janet & Allan Ahlberg



You may photocopy this sheet. Text and illustrations copyright © Janet & Allan Ahlberg